GCE O-Level Mid-Year Examination 2021

Briefing for Candidates

Ms Tay Peck Ling (Chief Presiding Examiner)

Ms Tan Ai Fen (Presiding Examiner)

Examination Centre Number: 2071

BRIEFING CONTENT

- 1. Examination Dates
- 2. Precautionary Measures due to Covid-19
- 3. Reporting & Examination Venues
- 4. Important Information
- 5. Reminders
 - A. On the Day of the Examination
 - B. During the Examination
 - C. After the Examination
- 6. Who to contact



1. Examination Timetable (O-Level)

Exam Date	Subject	Paper No	Time
Monday, 31 May 2021	Chinese 1160 Malay 1148 Tamil 1157	Paper 1* Paper 2	0800 - 1000 1100 - 1230
Tuesday, 1 June 2021	Chinese B 1153 Malay B 1151 Tamil B 1152	Paper 1* (e-Exam) Paper 2 (MCQ) (e-Exam)	0800 – 0850 1000 – 1100

* Use of dictionaries is allowed

Note: Refer to Annex A1 for detailed exam timetable

REPORTING TIME

31 May and 1 June 0730

2. Covid-19 Precautionary Measures

Important:

- The COVID-19 Precautionary measures are for adherence. As the guidelines would adjust in accordance with the prevailing precautionary measures, it is important that you monitor the news and stay updated on MOH, SEAB and MOE website for information pertaining to the COVID-19 situation in Singapore.
- •The school will inform you if there are any further updates to the precautionary measures.



2. Covid-19 Precautionary Measures

Category	Can can	didate tak	e exam?		
(1) Confirmed COVID-19 cases	allowed smission	given	high	risk	of
(2) Home Quarantine Order (HQO)					
(3) Stay Home Notice (SHN)					
(4) Leave of Absence (Confirmed) [LOA (Confirmed)]					

2. Covid-19 Precautionary Measures

Category	Can candidate take exam?
(5) Leave of Absence (Quarantine Order) [LOA (QO)]	Allowed if tested negative for COVID-19.
(6) Leave of Absence (Stay Home Notice) [LOA (SHN)]	Candidates would have to get a COVID- 19 test on their own accord for the mid- year written exam sitting.
(7) Candidates on medical leave due to acute respiratory infection (ARI)	Allowed if tested negative for COVID-19
(7) Candidates on non-ARI medical leave	Allowed if certified medically fit to take exam by doctor
(8)Candidates on Approved Absence (AA)	Allowed

Reporting Venue & Designated Toilets
Block D MT on 31 May 2021

Block E

toilets	D4-04 4/2	D4-03	D4-02 4/3	D4-01 4/4	Level 4 toilets
toilets	D3-05 4/6	D3-03	D3-02 4/5	D3-01 4/1	Level 3 toilets
toilets	D2-05	D2-03	D2-02	D2-01 5/1	Level 2 toilets
toilets	D1-05 LOA/AA	D1-03	D1-02	D1-01 RC	8

Exam Venue & Designated Toilets Block C MT on 31 May 2021

Block E

toilets	C4-04 4/2 CL	C4-03	C4-02 4/3 CL	C4-01 4/4 CL	Level 4 toilets
toilets	C3-04 4/1 – 4/4 + 5/1 ML	C3-03	C3-02 4/5, 4/6 CL	C3-01 4/1 CL	Level 3 toilets
toilets	C2-04 4/1-4/4+5/1 TL	C2-03	C2-02 4/5, 4/6 ML + TL	C2-01 5/1 CL	Level 2 toilets
toilets	C1-04 Access Arrange- ment	C1-03	C1-02	C1-01 Contingency Room	9

Exam Venue & Designated Toilets

Block D

MT on 31 May

toilets	D4-05	D4-04	D4-03	D4-02	D4-01
toilets	D3-05	D3-04	D3-03	D3-02	D3-01
toilets	D2-05	D2-04	D2-03	D2-02	D2-01
toilets	D1-05	D1-04 LOA/AA	D1-03	D1-02	D1-01 RC

- LOA/AA Leave of Absence/Approved Absence
- RC Recovering from Contagious Disease Room

Exam Venue & Designated Toilets Block C MT(B) on 1 June 2021

toilets	C4-04	C4-03	C4-02	C4-01
toilets	C3-05	C3-03	C3-02	C3-01
	C2-05	C2-03 4/5, 4/6	C2-02 4/3, 4/4, 5/1	C2-01 4/1, 4/2
toilets		CL (B) and ML (B)	CL (B)	CL (B)

Exam Venue & Designated Toilets Block D MT(B) on 1 June 2021

Block E

toilets	D4-04	D4-03	D4-02	D4-01	Level 4 toilets
toilets	D3-05	D3-03	D3-02	D3-01	Level 3 toilets
toilets	D2-05	D2-03	D2-02	D2-01	Level 2 toilets
toilets	D1-05 LOA/AA	D1-03	D1-02	D1-01 RC	12

THINGS TO BRING

- Thermometer for temperature taking
- TraceTogether Token/App
- Entry Proof
- NRIC/Foreign identification/Student Concession Pass
- Stationery such as black or blue pens/pencils/ruler/eraser (in transparent case/holder)
- Approved dictionaries/ Open texts (if permitted)
- You are advised not to use correction tapes/ fluids during the examination.

BEFORE YOU ENTER THE EXAMINATION VENUE

If you are wearing an outerwear (e.g. jackets, cardigan, sweater), make sure the outerwear does not contain any unauthorized materials or devices. You may be asked to remove the outerwear for checking.



DO NOT BRING THESE ITEMS INTO THE EXAMINATION VENUE

Phones and electronic devices, including but not limited to:

- Concealed communication devices
- Miniature wireless receiver
- Penset(s) with built in earpiece and wireless communication function
- Smart Watch and fitness trackers
- Smart Glasses

Please note that phones and electronic devices are strictly prohibited during the entire examination duration, which includes the reporting time, examination start time, end time and quarantine time.

Candidates who had brought unauthorized devices into the examination venue must surrender them to the examination personnel immediately.



- Listen carefully to all announcements given by the exam personnel.
- Ensure that you adhere to these instructions at all times.





Do **NOT** communicate (e.g. talk, gesture, etc) with other candidates inside or outside the examination venue during the examination.

Inform the examination personnel if you need any assistance.



Examination materials are copyrighted. They must **NOT** be reproduced, uploaded, posted, transmitted or distributed in any way.



If you breach any examination rules and regulations, you may be:

- prohibited from taking the examination;
- expelled from the examination room;
- refused entry for subsequent papers;
- have your results terminated or a grade penalty; and/or
- banned from registering for the examinations in future years.

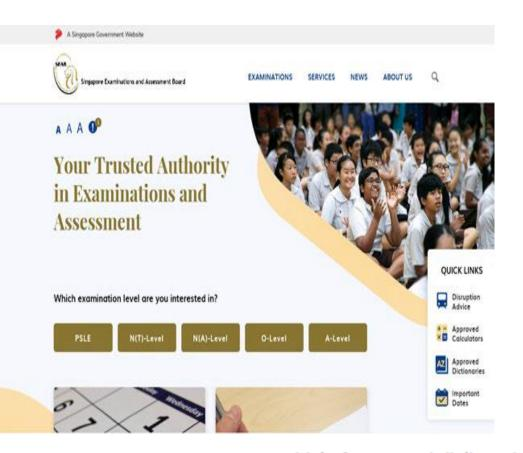


- Read the instructions carefully on the question booklets/ answer booklets/ Personalised Multiple-Choice Answer sheets;
- Do NOT start writing or open the question/ answer booklet until you are told to do so;
- Do **NOT** continue to write after the stop writing announcement has been made.



- Examination materials such as used or unused answer booklets and writing papers must NOT be removed from the examination venue.
- Do NOT bring dictionaries into examination venues if their use or possession is prohibited.
- You are NOT allowed to borrow dictionaries from other candidates during the examination.





Refer to **SEAB website** for the list of approved calculators and dictionaries.

Possession of dictionaries or calculators which are not approved will be treated as a breach of examination regulation

List of approved dictionaries:





PRINTED DICTIONARIES

Only monolingual dictionaries are allowed.

Dictionaries must **NOT** have any annotations or any of the following:

- a. tagging of pages with stickers;
- b. highlighted text; and/ or
- c. written text.



ELECTRONIC DICTIONARIES

- Make sure your e-dictionary is in good working condition. You are encouraged to bring an additional e-dictionary or spare batteries.
- Ear pieces and external storage media (e.g. SD card and plug-in modules) must **NOT** be brought into the examination venue.



Special Consideration (SC)



If you are unable to sit for an examination or have sat the examination under adverse conditions (e.g. medical reasons, bereavement, physical injuries), you may apply for SC provided:

You have completed at least 50% of the component weighting for the affected subject.

You have the **relevant evidence and supporting documents** to support your application (e.g. medical report / statement from a qualified medical practitioner or a death certificate due to bereavement reason).

Similar to 2020, in view of the exceptional circumstances this year due to COVID-19, SC will be considered on a case by case basis for candidates who have not completed at least 50% component weighting of the total assessment for the affected subject, taking into consideration multiple sources of information including performance in other papers taken for the same subject, and the school-based results.





Special Consideration (SC) IMPORTANT TO NOTE





You **must inform your school** before the start of the affected examination paper or immediately after the affected examination paper, if you have / would be adversely affected by the event.



You should submit the SC application with relevant evidence and supporting documents through your school not later than 3 working days after the last day of the examination. The deadlines are as follows:

- by 26 July 2021 for Mid-Year MTL/MTLB examination

Late submissions or applications with incomplete information or supporting documents would not be processed after the deadline.

4. IMPORTANT INFORMATION (MAJOR DISRUPTIONS)

Major Train Service Disruptions:



If you are able to reach your school before the end of the paper

- 1. Inform your school immediately and go to your school.
- 2. Look out for instructions on bridging transport services <u>OR</u> go to the Passenger Service Centre located in the MRT stations for assistance. (You do not need to produce an excuse letter from MRT station)
- 3. You will be given the full duration to sit the examination.



4. IMPORTANT INFORMATION (MAJOR DISRUPTIONS)

Major Train Service Disruptions:



If you are unable to reach your school before the end of the paper


- 1. Inform your school immediately.
- 2. Go to the nearest exam centre to take the examination. The information can be found in:
 - SEAB website (<u>www.seab.gov.sg</u>)
 - LTA's 'My Transport' APP
 - SEAB's Advisory Posters at the MRT station
- 3. You will be given the full duration to sit the paper if you reach the exam centre before the end of the paper.
- 4. Inform your school if you arrive after the paper has ended OR are unable to reach a school at all.

4. IMPORTANT INFORMATION (MAJOR DISRUPTIONS)

Information for Candidates

- The list of Exam <u>Centres</u> that are near MRT/LRT stations is available at
 - ✓ SEAB website (www.seab.gov.sg)
 - LTA's 'MyTransport ' APP (1 week before exam day)

Each MRT station has a poster with information of nearby Exam Centres.



5A. ON THE DAY OF EXAMINATION

•If you are not well, e.g. having a fever (38°C and above) or exhibiting flu-like symptoms, inform your Form Teacher and do **NOT** report for examination.

•Follow SMM procedures that are implemented by the school, such as temperature taking, declaration of personal information, heath condition before entering the examination venue.



5B. During the Examination

- Place your Entry Proof and NRIC/Foreign Identification documents/Student Concession Card on your desk throughout the examination.
- •Please inform an examination personnel <u>immediately</u> if you are unwell.



5B. During the Examination

IMPORTANT NOTES

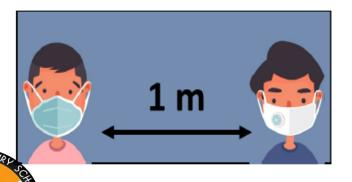
Updated on 17 May 2021



 Wear a face mask at all times. Use of face shields would not be allowed unless due to medical/special condition.



- Always maintain at least 1 m safe distance from other candidates.
- Do not talk to one other, gather in groups or crowd around any designated area or toilet.
- You are only allowed to use the "designated" toilets. You must observe the safe distancing measures when queuing up for toilets.







A SCHOOL OF HIGH STANDARDS, QUALITY LEARNING & HOLISTIC DEVELOPMENT

5C. After the Examination

•You will be dismissed at <u>staggered timings</u>. Take the designated exit route as directed by the examination personnel when leaving the examination venue.

 You should leave the school and go home immediately after dismissal, and not linger around in/outside the school.



6. REMINDERS (BEFORE EXAMINATION)

Be familiar with the Examination Procedures

(Refer to 2021 Singapore-Cambridge GCE N(T), N(A), O & A-Level Examination Rules and Regulations for School Candidates booklet)



- 1.Read booklet titled "Exam Rules & Regulations for School Candidates Booklet" carefully within 2 days of this briefing.
- 2. Approved Dictionaries
- Read Pg. 35 38 for details about approved dictionaries

6. REMINDERS (BEFORE EXAMINATION)

- 3. Check the reporting times and examination venues for every paper carefully within 2 days of this briefing.
- 4. Check fixed allocated seat(s) from corresponding seating plans provided.
- 5. Be properly attired in your full or half-school uniform, i.e. school shirt / PE T-shirt with pants / skirt, and shoes and check your grooming. You may bring a jacket as the venue may be cold (optional).

6. REMINDERS (BEFORE EXAMINATION)

6. Prepare **light snacks** for consumption **for your break**.

7. Eat and drink wisely and have sufficient rest to avoid falling sick.

8. Manage your daily activities to minimize exposure to COVID-19.



6. REMINDERS (ON EXAMINATION DAYS)

- 1. Report 30 minutes before the start of the exam
- 2. Come to school directly.
- 3. Maintain safe distancing at reporting and examination venues and avoid intermingling
- 4. Enter the school compound via the school main gate, and be prepared to show your TraceTogether Token/App.
- 5. Strictly no communication with peers on the way to or inside the examination venues at all

6. REMINDERS (ON EXAMINATION DAYS)

- 6. Listen attentively to instructions given and read examination instructions to candidates carefully.
- 7. Strictly no borrowing of stationery, dictionaries, and examination equipment during the examination.
- 8. Any irregularity and malpractice (e.g. attempt to cheat, possession of unauthorized devices, communication with peers, posting examination materials online) will be recorded and reported and a statement may be taken.
- 9. No extra time given for latecomers and a statement will be taken by CPE at the end of paper.

6. REMINDERS (AFTER EXAMINATION ENDS)

- 1.Perform wipe-down with solution and paper provided by the invigilators after each exam before leaving the examination venue.
- 2. Dismissal will be staggered.
- 3. Check if there is another paper later in the day before leaving the examination centre.
- 4. Do not post or discuss examination materials or questions online.
- 5. Inform your Form Teacher(s), Year Head or the School Counsellor if you wish to talk to someone after a paper ends.
- 6. Do go home immediately after your exam ends.

6. WHO TO CONTACT?

In case of any emergency, contact

- Form Teacher(s)
- General Office at 6443 0563



Lastly, please stay healthy and do take care, everyone! All the best!

